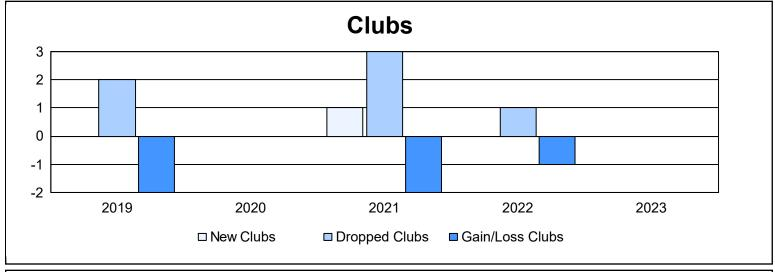
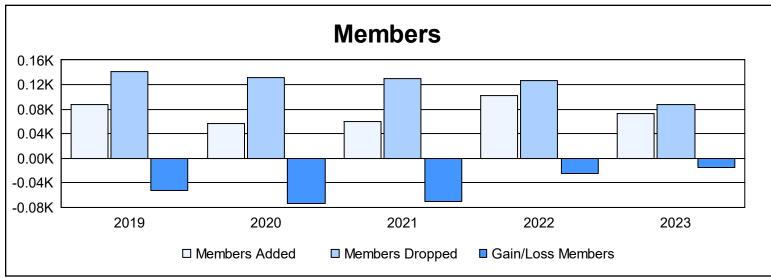
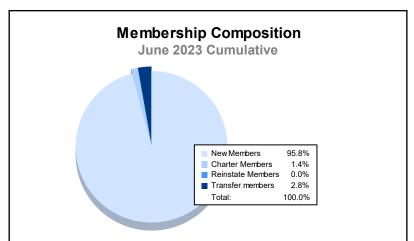
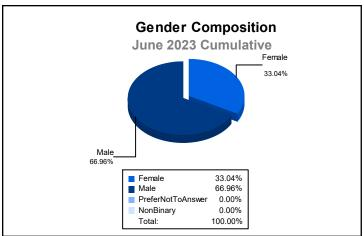
District 5 SE As of June 2023 Cumulative

Year	New Clubs	Dropped Clubs	Gain/ Loss Clubs	New Members	Charter Members	Reinstate Members	Transfer Members	Total Member Added	Total Members Dropped	Gain/ Loss Members
2018-2019	0	2	-2	78	0	8	2	88	141	-53
2019-2020	0	0	0	51	0	2	4	57	131	-74
2020-2021	1	3	-2	37	13	5	4	59	129	-70
2021-2022	0	1	-1	98	0	2	2	102	127	-25
2022-2023	0	0	0	69	1	0	2	72	87	-15
Average	0	1	-1	67	3	3	3	76	123	-47









MBR0065 Page 2 of 2 5/10/2024 0:26:50PM